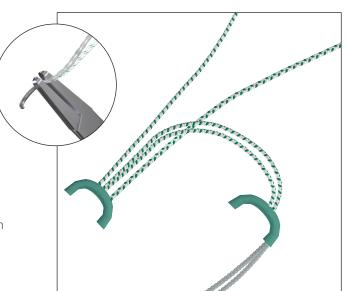
PARATROOPER® PLANTAR PLATE REPAIR SYSTEM



ALL-SUTURE IMPLANT

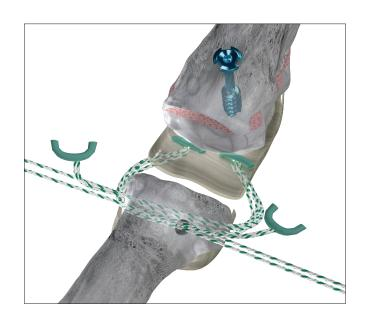
- Designed for optimal insertion into tissue or bone
- ► Slight tension after insertion will ball the suture "sock", locking the implant in place
 - Can increase or release tension until knots are tied
- ▶ The implant features two connected all-suture anchors
 - Provides for independent tensioning with single or dual implant construct
 - Differential tightening assists with varus and valgus correction
- Implant fits through a small 1.4 mm bone tunnel
 - Comes attached to plantar plate specific needle to provide consistent and reliable delivery



ALL IN ONE — PLANTAR PLATE REPAIR

One Implant For Every Approach

- > System accommodates either a plantar or dorsal approach
 - Both utilize the same sequentially tensioned implant system
- Weil Kit with Monster® BITE screws for dorsal approach or concurrent Weil osteotomies
 - Monster® BITE screws feature a unique torque limit designed to break the pin away when the screw head contacts the near cortex of bone



DORSAL APPROACH
Plate to Bone





PLANTAR APPROACH
Plate to Bone



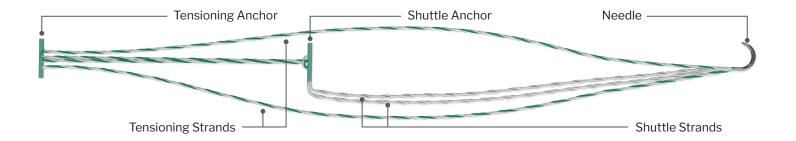


PLANTAR APPROACH
Plate to Plate



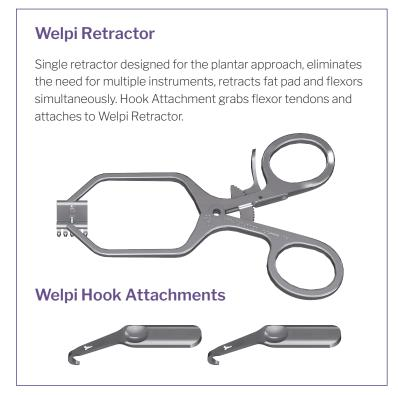



PARATROOPER™ IMPLANT




SYSTEM SPECIFIC INSTRUMENTATION

Set instrumentation allows for easy bone preparation and access to the plantar plate using either the dorsal or plantar approach.









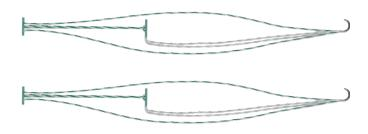


Needle Driver



IMPLANT ONLY STERILE KIT

Paratrooper™ Implant





WEIL KIT

Monster® BITE Driver



_								
1.	.4	mm	Х	15	cm	Kirsc	hner	Wire

Suture Retriever



Monster® BITE Screw Ø2.0 x 11 mm and Ø2.0 x 13 mm





PT-BRO-01 Rev. A 2022-02-28

Paragon 28°, Inc. 14445 Grasslands Dr. Englewood, CO 80112 USA (855) 786-2828

Paragon 28° Medical Devices Trading Limited Ireland +353 (0) 1588 0350

First Floor Block 7 Beckett Way Park West Business Park Dublin 12 D12 X884



www.Paragon28.com

For the contraindications, potential complications and adverse reactions, warnings and precautions associated with this device, please refer to the device specific instructions for use at http://www.paragon28.com/ifus